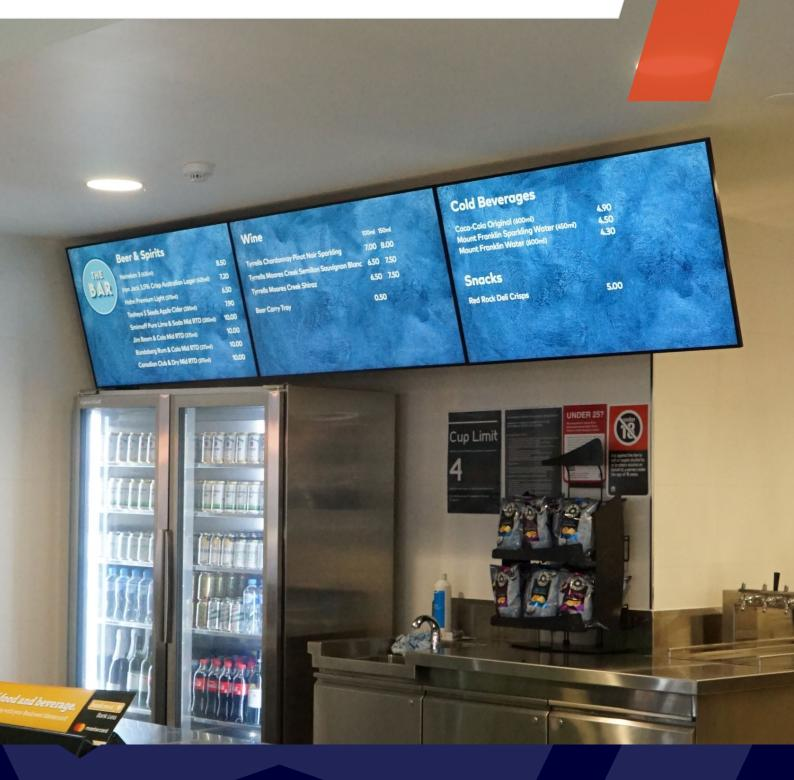
# **Modular display mounts** for menu boards



### ATDEC Infinite Mounting Possibilities

atdec.com

# **INFINITE LENGTH**

Interconnecting components enable infini e configu ations.

Menu boards are ideal for quick-service restaurants and environments where displays have to be prominently positioned for critical information delivery. Lightweight yet durable aluminum rails can be connected together or cut to length to suit specific project requirements.

#### WALL-MOUNTED



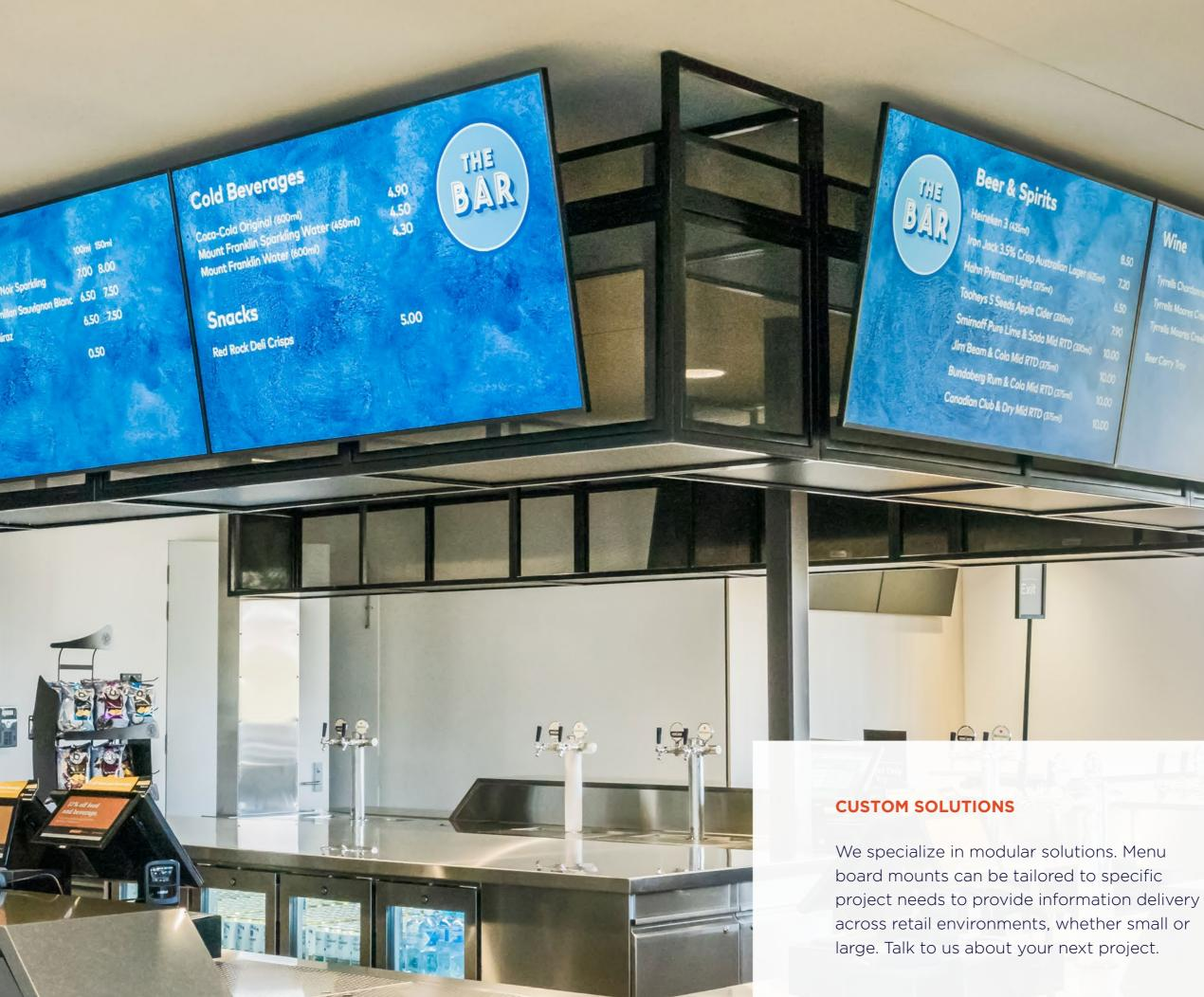
Phone: 888 303 4252 | Email: ateam@atdec.com



## VERSATILE

## Wall or ceiling-mounted options for any display size and orientation.





Wine

## PURPOSE DESIGNED

For specific p oject requirements

## **Infinite length**

Achieve the desired length by combining any of four available aluminum extrusion lengths -18.9", 26.7", 49.2" and 68.9" - or cutting them to your specific requirements.





### **Choice of VESA** brackets

Five VESA bracket options will accommodate any display size up to 110lb in portrait or landscape orientation. Tilting or fixed angle brackets are available to achieve the optimal viewing angle.



#### ADB-B900F

Fixed angle 900 VESA bracket. for large displays and portrait installations.



#### ADB-B400F

Fixed angle 400 VESA bracket. for medium displays.





#### ADB-B200T

Tilting angle 200 VESA bracket. for small displays.

#### ADB-B400T

Tilting angle 400 VESA bracket for medium displays.







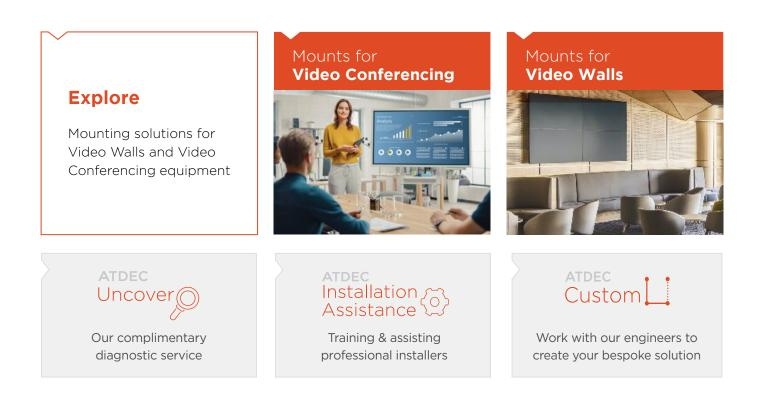
#### ADB-B400M

Fixed angle 400 VESA bracket with micro adjustments for medium displays.

# We specialize in **modular mounts**

# Contact us today

If you have specific equirements or need expert advice, we'd love to help. Our team of engineers will work with you to create the optimal solution for your project.



## **Atdec North America**

20427 - 87th Ave South Kent WA 98031

Phone: 888 303 4252 Email: ateam@atdec.com

#### atdec.com