

for video walls







# **Modular Video Wall Mounting System**

Designed with the rigours of a public environment and the installer's needs in mind, the modular video wall mounting system integrates a range of features that offer high security, time savings and easy installation.

### Landscape

- 363lb per display/ per single wall rail
- Flexible width From 200 to 400 high (TH-VWV)







#### **Portrait**

- 363lb per display/per single wall rail
- Flexible width From 200 to 800 high (TH-VWVP)

Ordering code	Description
TH-VWV	200 - 600 VESA brackets
TH-VWVP	200 - 800 VESA brackets
TH-VWP-050	19.6" wall plate
TH-VWP-080	31.4" wall plate
TH-VWP-100	39.3" wall plate
TH-VWP-160	62.9" wall plate



Build your bespoke configu ation using our

# **VIDEO WALL CONFIGURATOR**

https://www.atdec.com/video-wall-configurator



Post-installation height adjustment and leveling



Display support for easier cabling and servicing



Displays can be securely locked with small padlocks



Interconnecting plates for easier alignment





Create ) Adapt ) Upgrade

Brisbane Airport, Australia



# Pop-out video wall mount

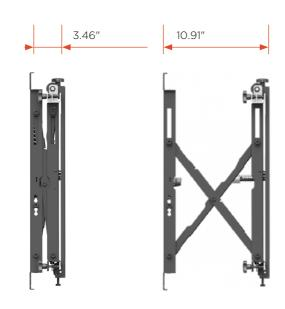
Pop-out video walls stand out for their ease of installation, ease of maintenance, and infinite modularity. Ideal for recessed wall installations, they are chosen for their post-installation accessibility.



# One product, infinite possibilities

The ADB-VWP has an ultra-low profile for mounting into walls with a shallow recess or minimal space in front. The pop-out system enables quick and easy access to the rear of mounted screens for servicing and maintenance.

- ) push-to-open mechanism
- easy post-installation access
- | landscape or portrait orientation
- multiple adjustment points pre- and post-installation





## Simple "hook-on"

display attachment

### **Post-installation**

+0.39" of vertical and +/-0.28" of lateral adjustment

## **Landscape or Portrait**

display orientation

#### **Tool-free**

micro adjustments at 4 corners for seamless display alignment



## (kg) Up to 110lb

Up to 400 x 400 (or 600 wide using included extensions)

## **Spring-assisted**

pop-out mechanism

#### **Safety screws**

help prevent unauthorised removal of screens

# We specialise in

# modular mounts

# **Contact** us today

If you have specific equirements or need expert advice, we'd love to help. Our team of engineers will work with you to create the optimal solution for your project.



Mounting solutions for Video Walls and Video Conferencing equipment Mounts for **Video Conferencing** 



Mounts for **Menu Boards** 



ATDEC Uncover

Our complimentary diagnostic service

ATDEC Installation Assistance

Training & assisting professional installers

Custom \_\_\_

Work with our engineers to create your bespoke solution

Phone: 888 303 4252 Email: ateam@atdec.com